

BAY BRIDGE: CONGESTION MANAGEMENT

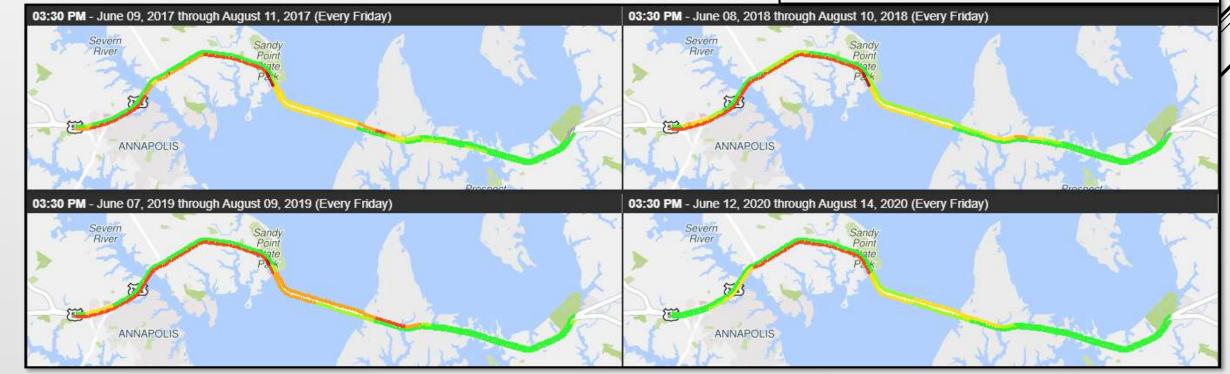
William Preston Lane, Jr. Memorial (Bay) Bridge October 7, 2020 VOLUMES
ON THE
APPROACH:
2010-2019

WPL EB - Monthly ADT (2010-2019)

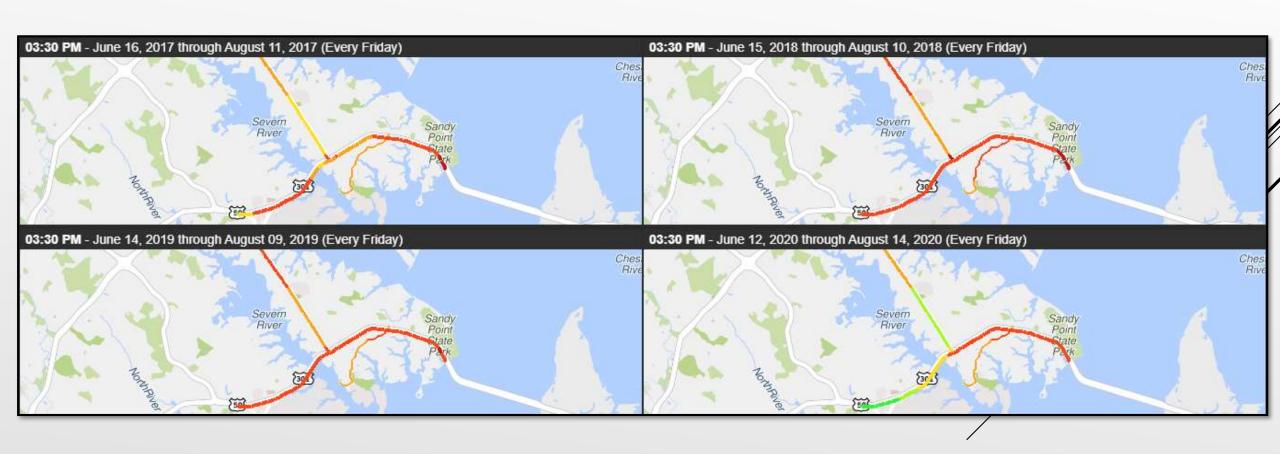
----- ----- ------ ------

APPROAC 2010-20

CONGESTION ON THE APPROACH:
2017 – 2020 AVERAGE SUMMER FRIDAYS



CONGESTION ON THE SIDE ROADS: 2017 THROUGH 2020 AVERAGE SUMMER FRIDAYS



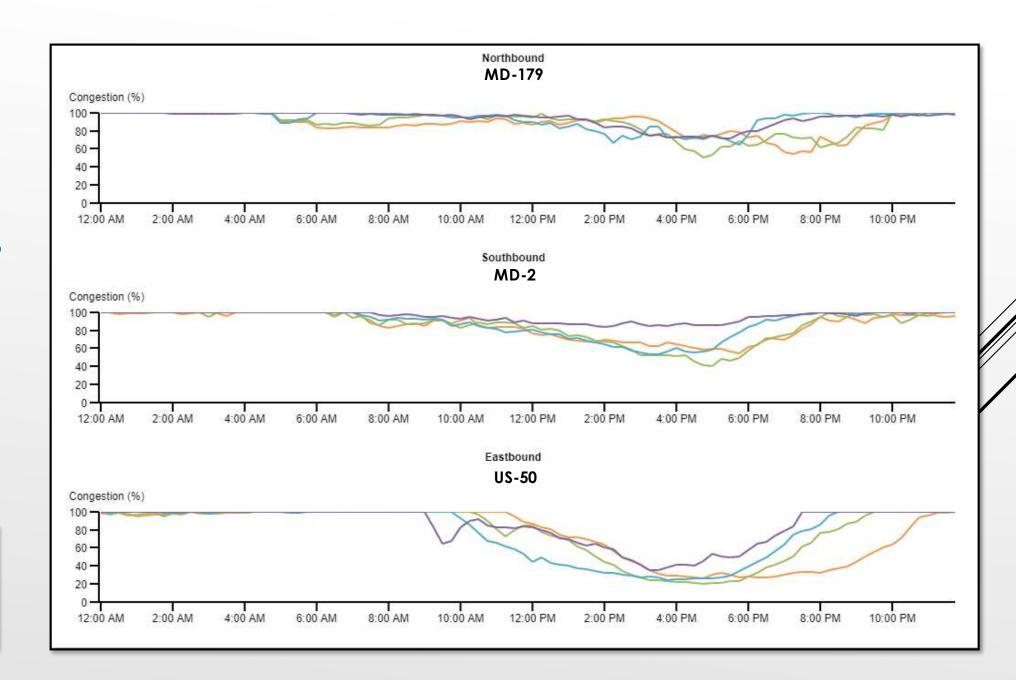
CONGESTION ON THE SIDE ROADS: 2017 THROUGH 2020 AVERAGE SUMMER FRIDAYS



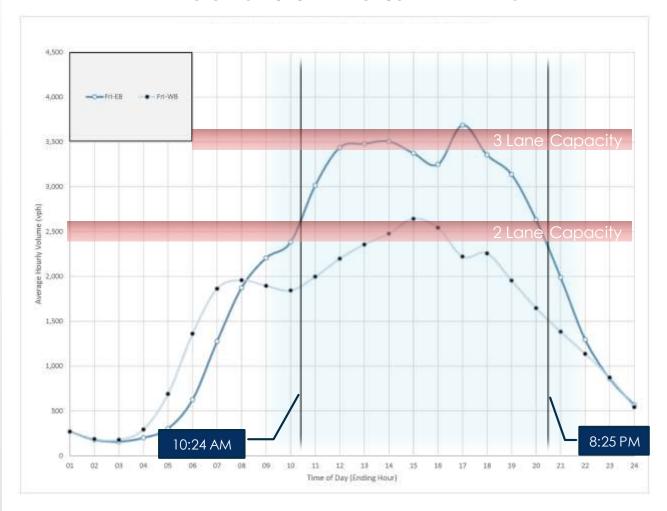
2017 = Orange

2018 = Green 2019 = Blue

2020 = Purple



VOLUMES: 2020 AVERAGE SUMMER FRIDAYS



BAY BRIDGE CAPACITY: 2020 AVERAGE SUMMER FRIDAYS

EB volume peaks early and is sustained throughout the day as drivers make their way toward the Eastern Shore. EB Volumes do not drop off until the evening.

WB volume is not as high during the AM peak (in comparison to a typical weekday), however volumes are higher in the afternoon.

Contraflow operations are implemented for most of the day to service the EB traffic demand. Contraflow operations may have to be stopped due to incidents or weather, but is re-implemented as soon as possible.

BAY BRIDGE CAPACITY: 2020 AVERAGE SUMMER FRIDAYS

EB VOLUME
APPROACHES
2 LANE
CAPACITY —
QUEUE
FORMS



EB VOLUME
CONTINUE TO
INCREASE —
CONTRAFLOW
IMPLEMENTED



BAY BRIDGE CAPACITY: 2020 AVERAGE SUMMER FRIDAYS

EB VOLUMES
EXCEED 3
LANE
CAPACITY —
EB AND WB
QUEUING

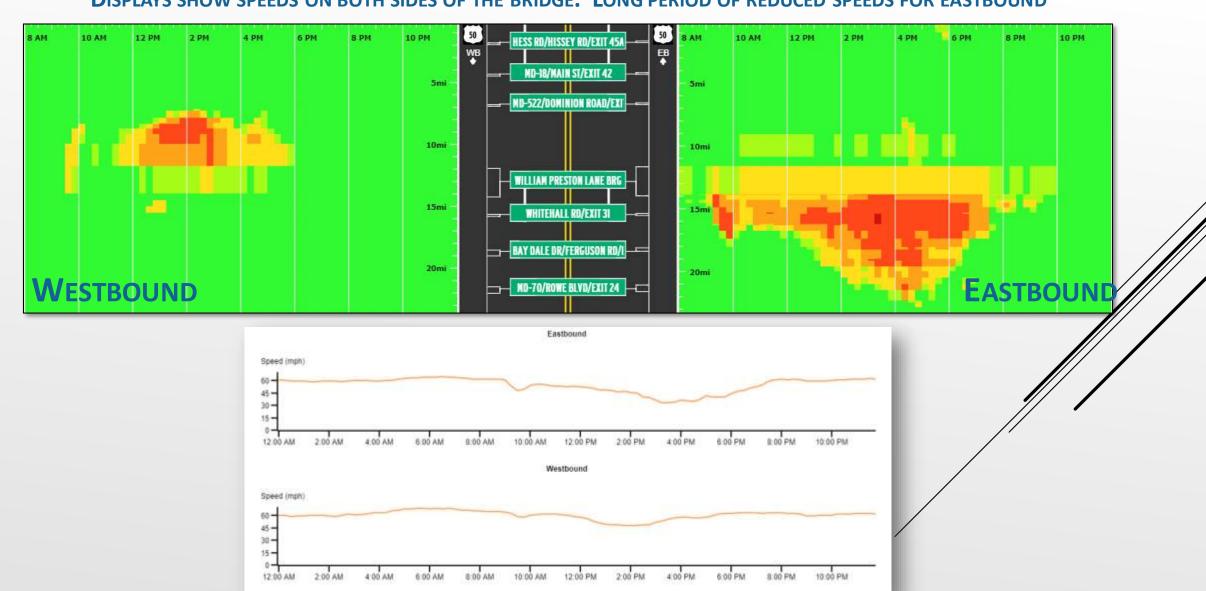


EB VOLUMES
DECREASE —
CONTRAFLOW
SUSPENDED

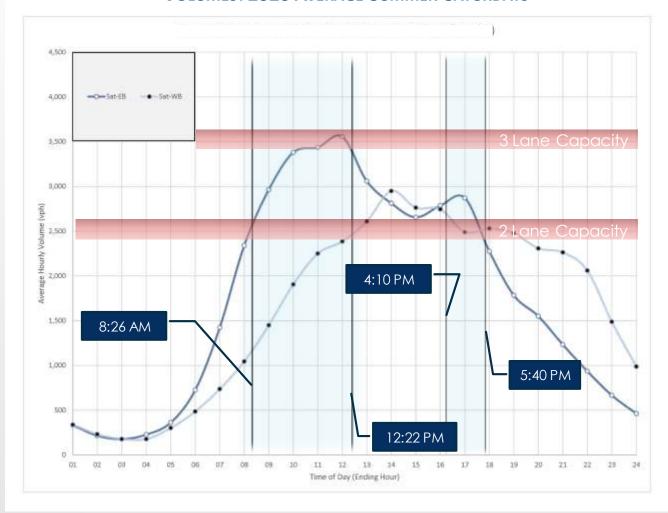


BAY BRIDGE SPEEDS AND TRAVEL TIME: 2020 AVERAGE SUMMER FRIDAYS

DISPLAYS SHOW SPEEDS ON BOTH SIDES OF THE BRIDGE. LONG PERIOD OF REDUCED SPEEDS FOR EASTBOUND



VOLUMES: 2020 AVERAGE SUMMER SATURDAYS



BAY BRIDGE CAPACITY: 2020 AVERAGE SUMMER SATURDAYS

EB volume peaks early but drops off throughout the day as less drivers are making their way to the Eastern Shore; however, there is typically a (relatively) small spike in the afternoon.

WB volume no longer exhibits an AM peak (as seen on weekdays), however, the volumes are higher throughout the day and sustained often late into the evening.

Contraflow operations are typically implemented early morning to relieve the AM EB traffic, then suspended to provide congestion relief for WB, and reimplemented for continued EB relief in the afternoon. The Saturday afternoon operations are more variable than other weekend days.

Average contraflow operations

BAY BRIDGE CAPACITY: 2020 AVERAGE SUMMER SATURDAYS

EB VOLUME
EXCEEDS 2
LANE
CAPACITY CONTRAFLOW
IMPLEMENTED

Severn
River

Whitehall
Creek

Weems
Creek
Support
Activity
Annapolis

ANNAPOLIS

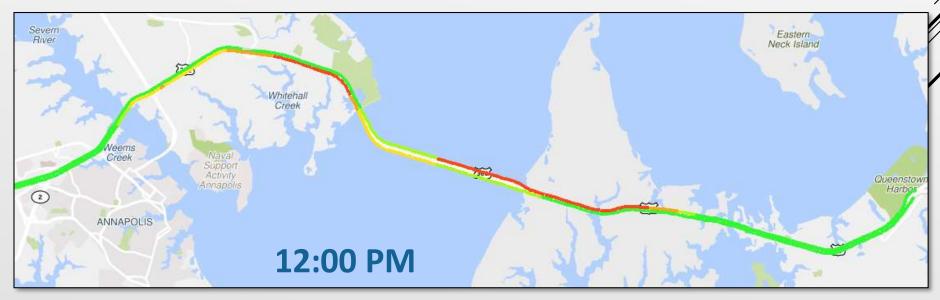
Lasterm
Neck Island

Queenstown
Harbor

ANNAPOLIS

TO:00 AM

WB VOLUME
EXCEEDS 2
LANE
CAPACITY —
CONTRAFLOW
SUSPENDED



BAY BRIDGE CAPACITY: 2020 AVERAGE SUMMER SATURDAYS

Severn River

ANNAPOLIS

WB QUEUE **REDUCED -CONTRAFLOW** RE-**IMPLEMENTED**

Support Activity Annapolis 2 ANNAPOLIS 4:00 PM

6:00 PM

Eastern Neck Island

Eastern

Neck Island

EB QUEUE **DISSIPATES -CONTRAFLOW SUSPENDED**

BAY BRIDGE SPEEDS AND TRAVEL TIME:

2020 AVERAGE SUMMER SATURDAYS

DISPLAYS SHOW SPEEDS ON BOTH SIDES OF THE BRIDGE. SLOWING PRESENT ON BOTH SIDES OF THE BRIDGE

